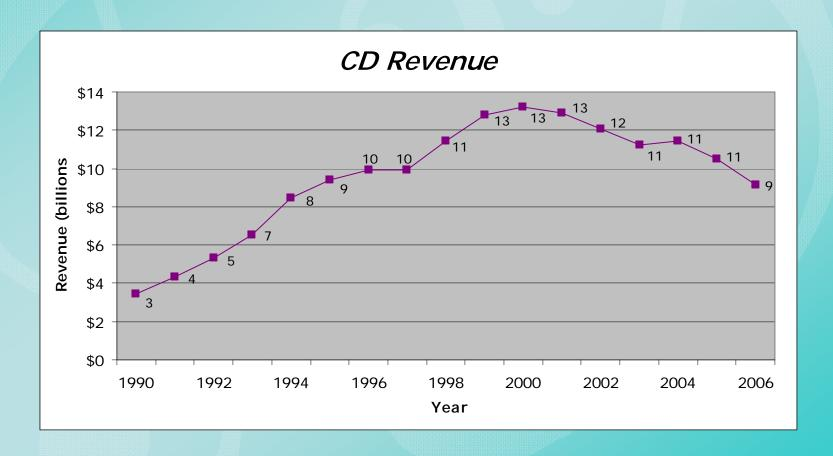
Record Sales

cd Revenue by Year

CD revenue peaked in 2000.

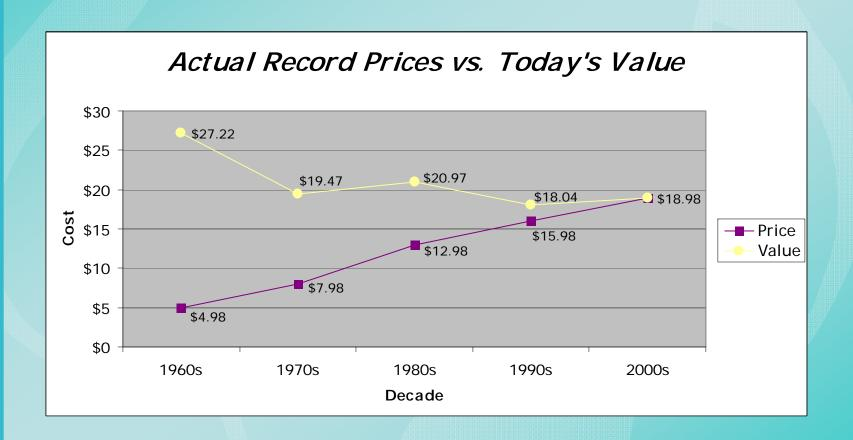


Source: Recording Industry Association of America, 1990-2006



Why have record sales declined?

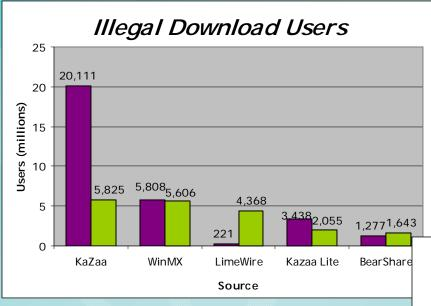
Rising Prices



• In today's value, prices have actually decreased.

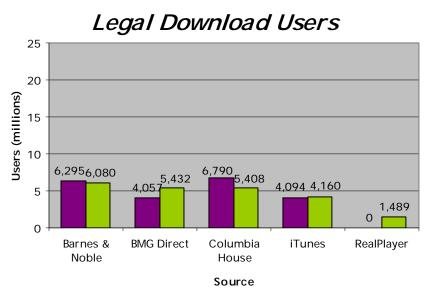
Source: USA Today, 2002

llegal Downloads



- February 2004
 30 million unique users
- February 2005
 19 million unique users

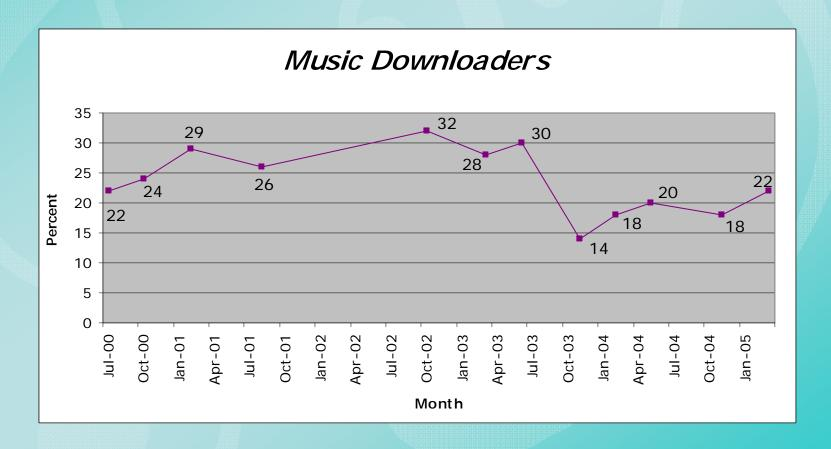
- February 200421 million unique users
- February 200522 million unique users



Source: comScore Media Metrix, 2004/2005

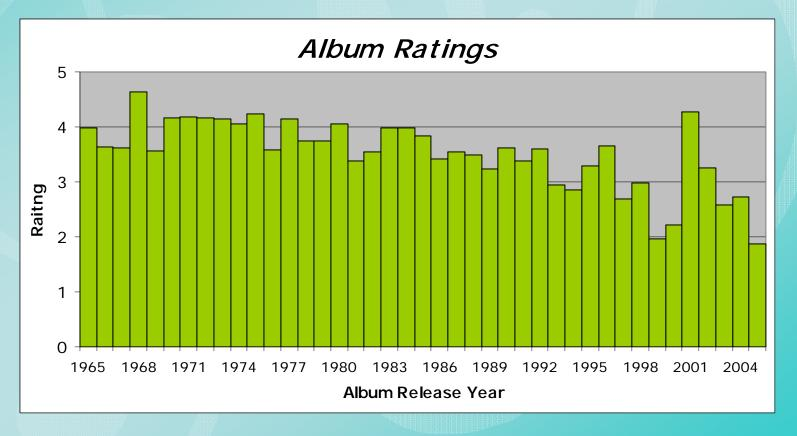
llegal Downloads

People answering "yes" to downloading.



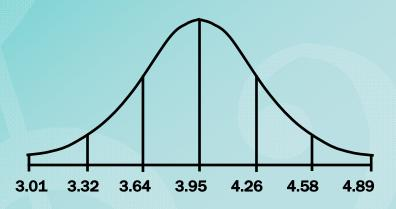
Declining Quality

- Average rating from 1965-1985: 3.95
- Average rating from 1985-2005: 3.12

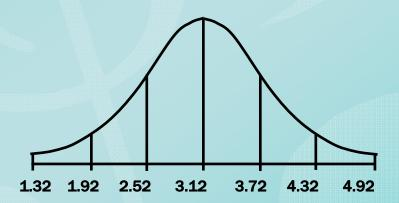


Source: Billboard, 1965-2005 & Rate Your Music, 2007

Declining Quality



Standard deviation from 1965-1985: 0.313



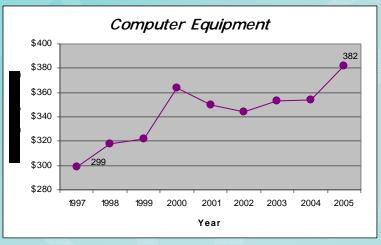
Standard deviation from 1985-2005: 0.600

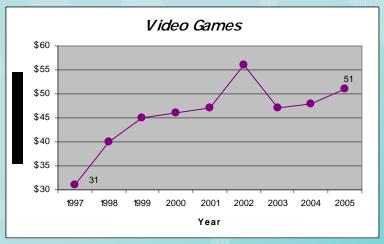


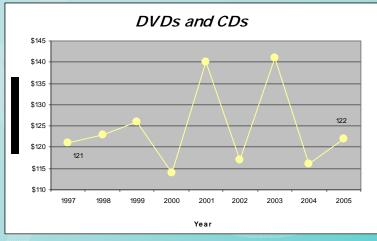
Source: Billboard, 1965-2005 & Rate Your Music, 2007

Spending More Money

People are spending more on computers and games





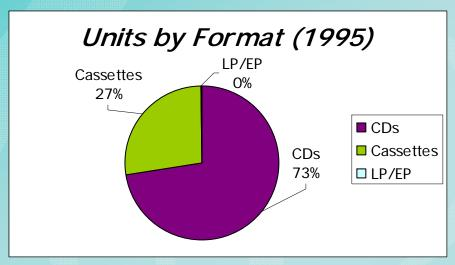


Source: Statistics Canada, 1997-2005



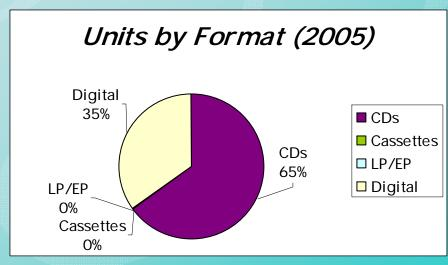
How do record companies compensate for the loss in revenue?

Changing Formats



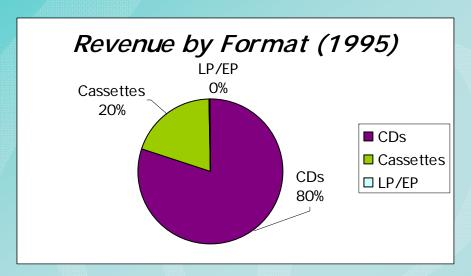
- CDs73% of units
- Cassettes27% of units

- CDs 65% of units
- Digital Downloads
 35% of units in 2005



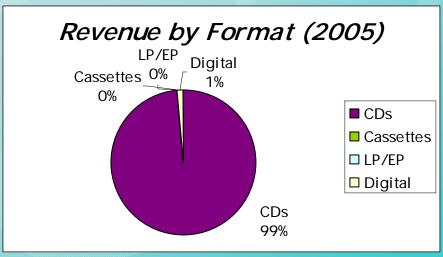
Source: Recording Industry Association of America, 1995/2005

Changing Formats



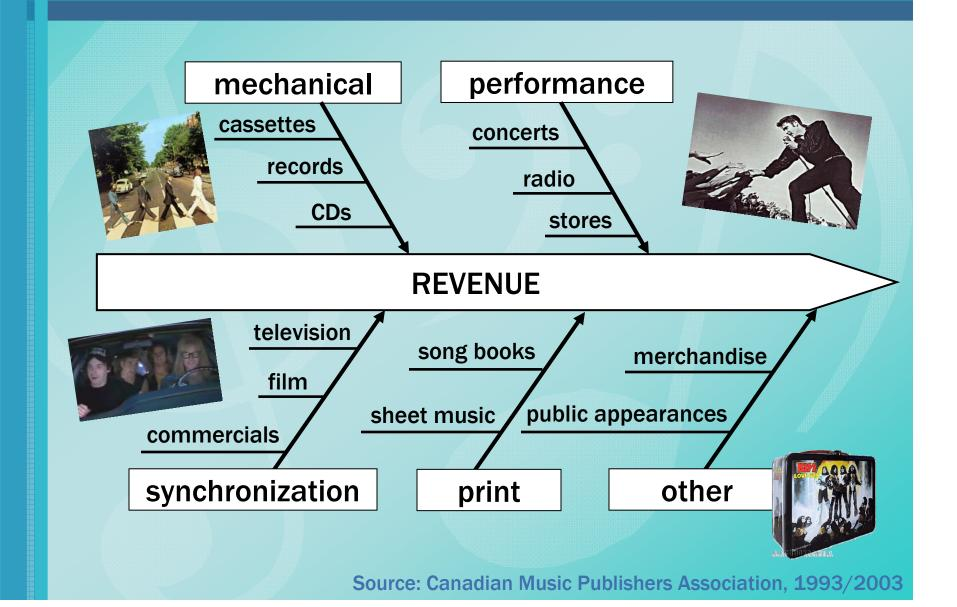
- CDs80% of revenue
- Cassettes20% of revenue

- CDs
 99% of revenue
- Digital Downloads
 1% of revenue



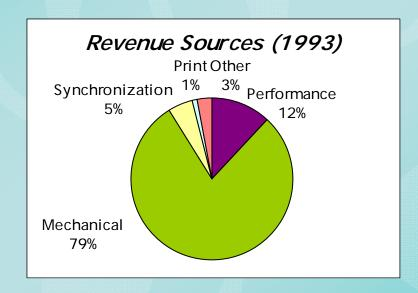
Source: Recording Industry Association of America, 1995/2005

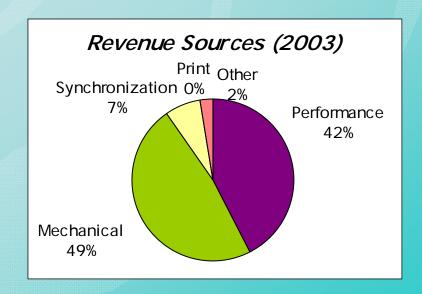
Revenue Sources



Kevenue Sources

- performance up 30%print down 1%
- mechanical down 30%
 other down 1%
- synchronization up 2%





Source: Department of Canadian Heritage, 1993 & Canadian Music Publishers Association, 2003

Revenue Sources

mechanical revenue = \$10.87 billion other revenue = \$12.89 billion

```
mec.
per.
syn.
pri.
oth.

100%
82%
14%
0%
4%
```

× \$10.87 \$12.89 \$12.89 \$12.89 (in billions)

```
$10,870,000,000
$10,569,800,000
= $1,804,600,000
$0
$51,560,000
```

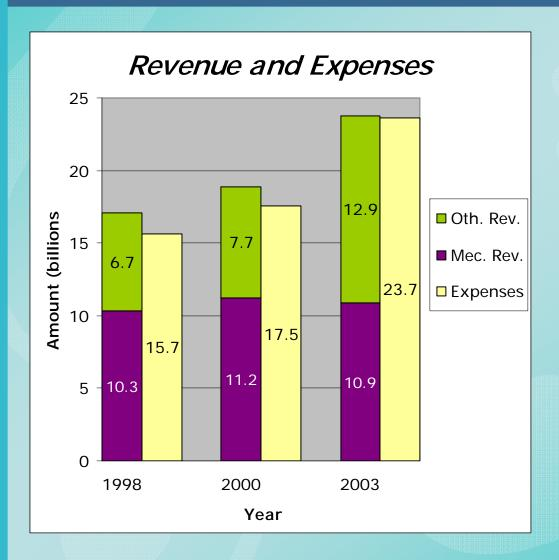
- = mechanical revenue
- = performance revenue
- = synchronization revenue
- = print revenue
- = other revenue

Source: Canadian Music Publishers Association, 2003 & Statistics Canada, 2003

Record Sales

How much has the overall profit been affected?

Revenue, Expenses, Profit



Changes

- Total revenue up
- Expenses up
- Profit down

Profits

- '98 profit: 1.4b
- '00 profit: 1.4b
- '03 profit: 100m

Source: Statistics Canada, 1998/2000/2003

Record Sales

Conclusion

Conclusion

Why are sales declining?

- Illegal downloads not as popular, more legal downloads
- Declining quality may be a factor
- People are spending money on different things

Where does revenue come from?

- Legal downloads are <u>not</u> a big revenue source
- Synchronization revenue slightly increased
- Concert revenue increased by 30%

How has the profit been affected?

Revenue up, profit down

The End